FCI ST100 SERIES

FCI ST100 Series Thermal Mass Flow Meters

Advanced Solutions for Process and Plant Gas Flow Metering

Mass Flow, Temperature and Pressure



Chemical

Wastewater Treatment, Landfills

Refineries

Oil & Gas

Mining

Metals

Manufacturing

Cement, Stone, Brick, Glass

Power Utilities

Pulp & Paper

Food & Beverage

And more...





ST100 Series Features

- Direct gas mass flow measuring
- Flow rate, total flow, temperature, pressure measurement
- No moving parts, lowest maintenance
- Temperature service to 850 °F [454 °C]
- Rugged, industrial transmitter enclosure
- Graphic, multivariable LCD readout
- Integral and remote electronics versions
- Multi-gas calibrations
- SpectraCal[™] 10 user selectable gas calibrations
- Multiple analog outputs 4-20 mA, pulse, relay
- HART, FOUNDATION[™] fieldbus, PROFIBUS PA, Modbus RS-485
- **■** Exclusive cost saving dual-element systems
- Patented VeriCal[™] In-Situ Calibration Verification System
- On-board data logger
- Sensor configurations to optimize application performance
- Extensive selection of process connections
- Agency approvals for hazardous locations

ST100 Series — The Future of Gas Flow Metering

With FCI's new ST100 Series, the science of process gas flow metering has never been so advanced or so future-ready!

ST100 is an all-new thermal dispersion technology gas flow meter that combines feature- and function-rich electronics with the industry's most advanced flow sensors to achieve a truly state-of-the-science flow metering solution for industrial processes and plant applications.

The ST100 Series transmitter is unsurpassed in meeting your current and future need for outputs, process information and communications. Whether your output needs are traditional 4-20 mA analog, frequency/pulse, alarm relays or advanced digital bus communications such as HART, FOUNDATION fieldbus, PROFIBUS or Modbus, ST100 has your solution. What's more, should you ever

need to change or upgrade, ST100 can be converted to any of these outputs with a card change, in the field. That takes "never obsolete" to a whole new level.

Then there's ST100's display/readout which brings new meaning to the term "process information." Simply, the ST100's graphical display provides the most comprehensive information on process measurements and conditions of any thermal flow meter available (see page 7).

In the gas stream, ST100 flow elements and process connections ensure the best possible measurements and effective installation. FCI flow element designs have been perfected and optimized through six decades of R&D and real world experience in thermal dispersion

technology and flow metering applications. With thermal dispersion there are no moving parts to foul or clog. This results in the greatest reliability and valuable savings on maintenance.

Fast response, accuracy, repeatability and long-life are hallmarks of FCI flow elements available with ST100. And, all new, are the STP models that include pressure measurement. Mass flow, temperature and pressure in a single tap point thermal dispersion meter—that's an industry first and FCI exclusive!

Then, consider other ST100 Series exclusives like dualelement measuring systems (see page 8) and FCI's patented VeriCal option that provides significant cost and time savings by performing dynamic calibration verification in-situ, without ever removing the instrument from the process (see page 10). To ensure both ease of installation and a match with your process conditions, the ST100 Series offers a comprehensive selection of process connections and installation options.

Your smart investment in an ST100 Series flow meter is complete with FCI precision calibration. FCI's NIST traceable flow calibration facility is unmatched by any other thermal dispersion flow meter manufacturer. Your ST100 Series flow meter is custom calibrated to exacting process and fluid conditions, essential to providing the highest precision, longest lasting solution that meets its specifications and your specific application.

ST100 Series Model Summary

		ST Series						
Model	ST100	ST102		ST110	ST112			
Basic Type	Insertion	In-Line	Inse	rtion	Insertio	n Insertion		
Flow	>	✓	✓		✓	✓		
Temperature	>	✓	✓		✓	✓		
Dual-Element			V	/		✓		
VeriCal In-Situ Calibration Verification					~	~		
			STP S	eries				
Model	STP100	STP1	02 STP110		STP112			
Basic Type	Insertion	Insert	ion Insertion		ertion	Insertion		
Flow	>	✓	✓		~	✓		
Temperature	>	✓	✓		~	✓		
Pressure	>	~	✓		✓	✓		
Dual-Element		~	✓			✓		
VeriCal In-Situ Calibration Verification					>	✓		

The ST100 Series is comprised of two core families — the "ST" and the "STP," with nine total models. The "ST" family features instruments that measure both mass flow and temperature. The STP family is an FCI exclusive thermal dispersion flow meter that additionally measures a third parameter—pressure. Within both families are basic single-point models, dual-element averaging systems and models with VeriCal, an FCI patented in-situ calibration verification system.

Find your gas here?

Acetaldehyde

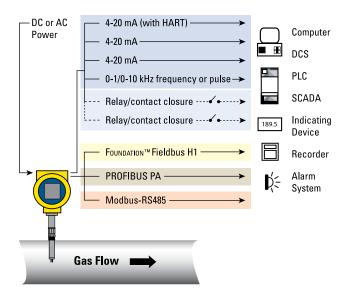
FCI has provided thermal mass flow meter solutions for all of these and more...

Fthyl Acrylate

Acetaldehyde	Ethyl Acrylate	Ketene	Phenol
Acetic Acid	Ethyl Alcohol	Krypton	Phosgene
Acetone	Ethyl Amine	Landfill Gas	Propadiene
Acetonitrile	Ethyl Benzene	M-Cresol	Propane
Acetyl Chloride	Ethyl Bromide	Mercury	Propanol
Air	Ethyl Chloride	Methane	Propyl Chloride
Allyl Chloride	Ethyl Fluoride	Methanol	Propylene
Ammonia	Ethyl Mercaptan	Methyl Acetate	Propylene Oxide
Aniline	Ethylene	Methyl Alcohol	Propyne
Argon	Ethylene	Methyl Amine	P-Xylene
Benzene	Dichloride	Methyl Butane	R-11
Bio-Gas	Ethylene Oxide	Methyl Fluoride	R-12
Boron Trifluoride	Flare Gas	Methyl Formate	R-13
Bromine	Fluorine	Methyl Hexane	R-13B1
Bromobenzene	Fluorobenzene	Methyl Hydrazine	R-14
Butadiene	Fluoroform	Methyl	R-21
Butene	Freon-11	Mercaptan	R-22
Butylene Oxide	Freon-12	Methyl Octane	R-23
Butyne	Freon-13	Methyl Pentane	R-112
Carbon Dioxide	Freon-14	Methylal	R-113
Carbon Disulfide	Freon-21	Methylene	R-114
Carbon Monoxide	Freon-22	Chloride	R-114B2
Carbon	Freon-23	Morpholine	R-115
Tetrachloride	Furan	M-Xylene	R-116
Carbonyl Sulfide	Halon	Naphthalene	R-134A
Chlorine	Helium	Natural Gas	R-142B
Chlorobenzene	Heptene	N-Butane	R-152A
Chloroethane	Hexanol	N-Butane	R-216
Chloroform	Hexene	N-Butanol	R-500
Chloromethane	Hydrazine	N-Butyl Alcohol	R-502
Chloroprene	Hydrogen	N-Decane	R-503
Cis-2-Butene	Hydrogen	N-Dodecane	R-504
Cis-2-Hexene	Bromide	Neon	R-C318
Compressed Air	Hydrogen	Neopentane	Radon
Cumene	Chloride	N-Heptane	Silane
Cyanogen	Hydrogen Cyanide	N-Hexane	Silicon
Cyclobutane	Hydrogen	Nitric Oxide	Tetrachloride
Cyclohexane	Deuteride	Nitrogen	Styrene
Cyclooctane	Hydrogen	Nitrogen Dioxide	Sulfur Dioxide
Cyclopentane	Fluoride	Nitromethane	Sulfur Hexafluoride
Cyclopropane	Hydrogen Iodide	Nitrous Oxide	Sulfur Trioxide
Decene	Hydrogen	N-Nonane	
Deuterium	Peroxide	N-Octane	Superheated Thiophene
Deuterium Oxide	Hydrogen Sulfide	Nonene	Titanium
Diethyl Amine	lodine	N-Pentane	Tetrachloride
Diethyl Ether	Isobutane	N-Propanol	Toluene
Diethyl Ketone	Isobutene	N-Propyl Alcohol	Trans-2-Butene
Digester Gas	Isobutyl Alcohol	N-Propyl Amine	Trimethyl Amine
Dimethyl Ether	Isoheptane	N-Undecane	Triptane
Dimethyl	Isohexane	Octene	Uranium
Propane	Isooctane	Oxygen	Hexafluoride
Dimethyl Sulfide	Isopentane	0-Xylene	Vinyl Acetate
Ethane	Isoprene	Ozone	Vinyl Chloride
Ethanol	Isopropyl Alcohol	Pentanol	Vinyl Fluoride
Ethyl Acetate	Isopropyl Amine	Pentene	Vinyl Formate

Inputs, Outputs and Bus Communications for Today and Tomorrow

ST100 Series' extensive and comprehensive offering of field-interchangeable outputs is your assurance of compatibility with your process control system for the long term. Whether your network is analog based or bus comm based, there is a compatible solution with ST100. And, if your plant has ever considered changing or upgrading system communications in the future, the ST100 Series is ready to change with you. Each of the ST100 output types is modular and completely interchangeable in the field, at any time. This assures adaptability and compatibility with your process measurement and control strategy—today and tomorrow.



Analog Outputs with HART

Comprehensive, scalable and flexible describe the ST100 Series' analog outputs bundle. The analog output card features triple 4-20 mA outputs that are fully assignable to flow rate and/or temperature, and with STP models, pressure. All 4-20 mA outputs are user scalable to represent the full range or any subset and are fully assignable to any of the measured variables. Outputs are isolated and have fault indication per NAMUR NE43 guidelines, user selectable for high (>21.0 mA) or low (<3.6 mA).

Additionally, full two-way HART communication is included and available over the #1 4-20 mA output. The analog card also includes a user selectable 0-1kHz or 0-10kHz frequency or pulse output of flow. The frequency output is proportional to flow rate while the pulse output can be used for external flow totalizers.

Optionally available is an enhanced analog outputs card which includes all of the above plus dual 2A, SPDT relays that may be used to trigger alarms or other external actions. Relays are independently user assignable to flow, temperature or pressure and programmable for hi/lo trip, hysteresis and time delay.

Digital Bus Communications Options

The ST100 Series features the most comprehensive selection of digital bus communications available in a thermal dispersion flow meter. All bus communications provide actual measurements, including flow rate, total flow, temperature and, with STP models, pressure. Instrument diagnostics and service information are continuously accessible via the bus. All ST100 Series user set-up and configuration parameters may also be performed over the bus.

Included with the analog output cards is a two-way HART bus over the #1 4-20 mA output. The HART bus complies with revision level 7 protocol and is fully compatible with all versions of HART field communicators and HART control systems.

Instead of analog outputs / HART, you can select a digital bus of: FOUNDATION fieldbus H1, PROFIBUS PA or Modbus RS-485. These bus options are full two-way I/O communications.

HART, FOUNDATION fieldbus and PROFIBUS communication options are provided with device interface software, either EDD or DTM type, for easy, seamless integration with process control systems and PC-based frame applications such as PACTware. These software packages and updates can be downloaded from FCI's website and from the respective bus organization's websites. FCI obtains registration and certification on its products from the respective bus organizations.*







www.hartcomm.org

www.profibus.com

ovice with FOUNDATION

* ST100 Series is a certified and registered device with Foundation fieldbus. Registered features include alarms and events, function block linking, trending, multi-bit alert reporting and field diagnostics. The ST100 was one of the first two devices to be compliant and certified with advanced field diagnostics. Manufacturer ID (HEX) 01FC49

Digital I/O Ports

All ST100 Series models include a USB port for connection to a laptop or other computer for all user set-up programming, field enactable device changes and servicing diagnostics. Also provided standard is an Ethernet 10/100 network port designed to facilitate remote access by FCI service personnel to perform service and diagnostics. Temporary connection to both USB and Ethernet connections can be made easily by removing the rear cover of the instrument enclosure, or the unit can be permanently attached through the conduit ports.

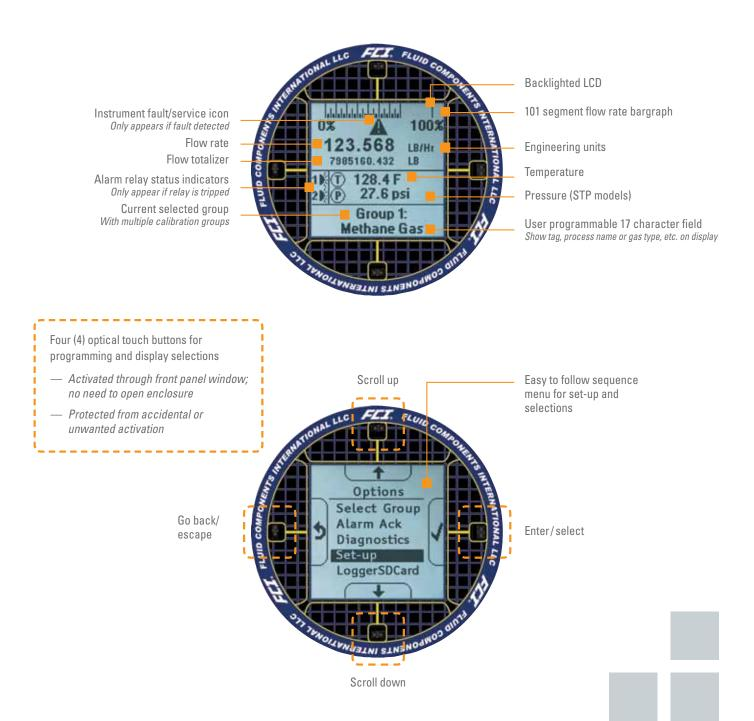
Digital Display / Readout

The ST100 Series' optional digital readout provides a best-in-class information suite, backlighted LCD and four (4) optical touch buttons. The display backlight has a unique proximity detector that illuminates it only when a person approaches, or can be set to "always on." The display and button functions can be rotated electronically, via the buttons, in 90° increments to optimize display viewing and button activations.

The display buttons provide convenient, ready access to all instrument set-up and programming, as well as diagnostics and

troubleshooting. (In the blind unit, these functions must be performed through the USB port or bus communications.) These buttons are activated through the front panel glass. There is no need to open the enclosure or declassify a hazardous area to perform functions. An atypical button sequence is required for button activation which prevents accidental or unauthorized access to the menus.

The display provides readouts of the process variables and service diagnostics. The normal process measuring mode screen is the most comprehensive of any thermal dispersion flow meter available.



Sensors Optimized to Meet the Application







High quality thermal mass flow measurement begins with the sensor element in the flow stream. Only FCI combines six decades of field experience with extensive R&D and performance validation utilizing an on-premise flow laboratory with more than 17 flow stands. FCI is the leader in thermal mass flow sensor innovation, reducing the size of instruments, accelerating response time and improving overall operation in applications with dramatic temperature swings. Further, ST100 Series flow elements are all-welded to ensure maximum strength, durability and leak prevention, and they are offered standard in either 316L stainless steel or Hastelloy-C276.

To maximize performance and long life for your applications, ST100 Series is engineered and offered with a choice of flow element styles. The

—FPC style is an exclusive FCI design that features a patent-pending flow conditioner, fast response time and a protective shroud. For many applications with clean gases and for compressed air using an insertion style instrument, the —FPC is the recommended solution. For the in-line Model ST100L, and instruments with the VeriCal option, the —FP is the preferred solution. In other applications such as wet, dirty, erosive, or corrosive gases or with rapidly changing flow rates, where response time is less important, the —S is regularly specified. Table 1 provides a summary of conditions and characteristics to consider in selecting a flow element style.

ST100 Series Flow Element Selection

Flow Element	-FPC	–FP	- S
Conditions or Characteristics			
All clean gases			
Air/compressed air			
Slightly dirty gases			
Damp/moist gases			
Very dirty gases	0		
Wet gases	0		
Erosive ²	0	0	
Corrosive	0	0	
Particulates in flow stream ²	0		
Pulsing		0	
Fast response time			0
Dynamic temperature swings			0
Rapid or erratic changes in flow requiring smoothed response and output	0	0	
Less-than-ideal straight run (without Vortab® flow conditioning)		0	0
Frequent cleaning required	0		
With VeriCal option and STP1XX models			

- = Excellent performance, preferred solution
- = Good performance, acceptable solution

Extensive Selection of Process Connections

An unmatched selection of process connection choices assures a match for any installation requirements.

Insertion flow meters — For most applications an adjustable "U" length (insertion depth) configured with compression fittings offers the most installation flexibility. Adjustable elements are available in 6 inch [152 mm], 12 inch [305 mm], 21 inch [533 mm], 36 inch [914 mm], and 60 inch [1524 mm] lengths. All adjustable "U" elements include permanent, laser-etched depth gauge markings, in both inches and millimeters, to ensure accurate insertion depth within the installation. Male NPT compression fittings are available in either 3/4 inch or 1 inch, with Teflon or metal ferrules, or with a tapped and threaded ANSI or DIN flange. Fixed length elements made to your specifications with a fixed threaded fitting or a welded ANSI or DIN flange are also available for all ST100 Series models.

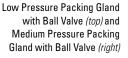
For hot tap installations, retractable packing glands with a choice of pressure rating and packing material are available for all ST100 insertion flow meter models. Pressure service ratings of either 50 psi [3,4 bar] or 500 psi [34 bar] are standard with higher ratings available on special request. To ensure compatibility with the process fluid and integrity of the installation, packing material is selectable as either graphite or Teflon ¹.

In-line flow meter (Model ST100L) – The spool-piece flow body length is nine times its nominal diameter, and can be fabricated as required with male NPT, female NPT, ANSI flange or DIN flange and butt weld prepared process connections.

- Teflon packing material may be required for certain process media such as ozone, chlorine or bromine; consult FCI's AVAL program for recommendation
- ² Chromium carbide coating also available—contact FCI









ST100 Series Insertion Flow Meters

Model	ST100	ST102	ST110	ST112	STP100	STP102	STP110	STP112	
Flow Element									
–FPC Sensor Style	✓	✓							
-FP Sensor Style	✓	✓	✓	V	✓	✓	✓	✓	
–S Sensor Style	V	✓							
316L SS Sensor	V	✓	✓	V	✓	✓	✓	✓	
Hastelloy-C276 Sensor	✓	✓	V	✓					
All Welded Element	✓	✓	V	✓	~	~	✓	✓	
Temperature Service and Measuring Range All ST models -40 °F [-40 °C] to:	≤ 350 °F [177 °C] ≤ 500 °F [260 °C] ≤ 850 °F [454 °C]	≤ 350 °F [177 °C] ≤ 500 °F [260 °C] ≤ 850 °F [454 °C]	≤ 350 °F [177 °C] ≤ 500 °F [260 °C]	≤ 350 °F [177 °C] ≤ 500 °F [260 °C]	·				
Pressure Measurement Ranges					■ 0-50 psig [3,4 bar(g)] ■ 0-500 psig [34 bar(g)] ■ 0-160 psig [11 bar(q)] ■ 0-1000 psig [70 bar(q)]				
Process Connections									
Compression Fittings with variable '	"U" length up to 6	", 12", 21", 36" or 60'	" [152 mm, 305 mm,	533 mm, 914 mm or	1524 mm]				
3/4" MNPT	✓	✓							
1" MNPT	V	✓							
Flange, Tapped and Threaded for 3/4" NPT Compression Fitting	•	•							
Retractable Packing Glands* with v	ariable "U" length	up to 6", 12", 21", 3	36" or 60" [152 mm,	305 mm, 533 mm, 9	14 mm or 1524 mm]	* Contact F	CI for pressures > 5	i00 psi [34 bar (g)]	
Low Pressure ≤ 50 psi [3,4 bar(g)]	✓	✓	✓	✓	✓	✓	~	✓	
Medium Pressure ≤ 500 psi [34 bar (g)]	✓	✓	✓	✓	~	✓	~	~	
Fixed specify "U" length up to 60" [1	524 mm] maximum								
1" MNPT	✓	✓	✓	✓	✓	✓	✓	✓	
Flanged	V	V	V	~	✓	~	✓	✓	

ST100L In-Line For Line Sizes 1", 1 1/2", 2" [25 mm, 40 mm, 51 mm]

Model	ST100L				
Flow Element					
-FP Sensor Style	>				
-S Sensor Style	>				
316L SS Sensor	>				
Hastelloy-C276 Sensor	>				
All Welded Element	>				
Temperature Service	≤ 250 °F [121 °C]				
Process Connections					
1" Tubing	>				
1" Pipe	>				
1 1/2" Pipe	>				
2" Pipe	>				
NPT (Male)	✓				
NPT (Female)	>				
Flanged	>				
Butt Weld	~				



Single-point insertion flow meter for pipe sizes 2 1/2" [64 mm] and larger. Calibration ranges from 0.25 SFPS to 1000 SFPS [0,07 NMPS to 305 NMPS].

-Models ST100, STP100



In-line spool-piece flow meter for use in line sizes 1", 1 1/2", and 2" [DIN25, DIN40, and DIN50]. Typical calibration range is from 0.006 SCFM to 1850 SCFM [0,01 NCMH to 3140 NCMH].

-Model ST100L



Dual-element insertion flow meters with averaging mode for improved accuracy and repeatability in line sizes ≥ 12" [305 mm] or 2-in-1, two discrete and independent sensors operating from a single transmitter.

- Models ST102, ST112, STP102, STP112



VeriCal™ In-Situ Calibration models are insertion flow meters with the FCI exclusive VeriCal in-situ calibration verification system.

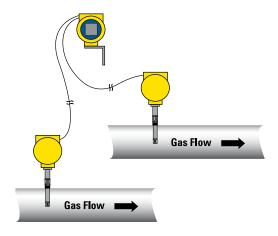
- Models ST110, STP110, ST112, STP112

Exclusive Cost Saving Two-Sensor Systems

Models ST102, ST112, STP102 and STP112 are dual-element systems that can be applied in an averaging mode or as two discrete and independent sensors operating through a single transmitter. A single dual-element instrument can result in significant cost and space savings compared to installing and integrating two single-element instruments.

2-in-1, two sensors sharing single transmitter — A totally new and unique concept offered by FCI. Plants or applications with two or more flow meters can realize cost savings of 25% or more by multiplexing two separate flow elements into a single transmitter. The flow elements' process connection and calibration(s) can be the same or completely different and independent. Each of the flow elements is interfaced and controlled by its own "front-end" electronic circuit board within the transmitter. Any of the available 4-20mA analog outputs or relays can be assigned to either sensor. The digital readout is settable to display measurements from either sensor, selected by the user or automatically alternating between the two.

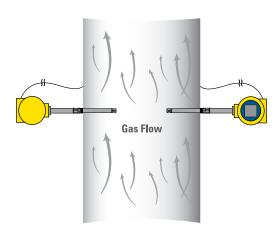
In units with bus communications, all data from both sensors is continuously available and transmittable over the bus. This can provide even more savings because the cost of the bus comms is reduced by 50%, bus wiring is reduced by 50% and only half of the nodes are required.



Two sensor averaging system – Applications involving line sizes 12 inches [305 mm] or greater can realize improved installation accuracy and repeatability by averaging the flow rates of two elements. Distorted, swirling and non-repeatable flow profiles can result in decreased accuracy of single point meters. In many cases, it is impractical or impossible to provide the required straight-run for a fully developed flow profile in large lines.

Models ST102, ST112, STP102 and STP112 overcome these flow profile concerns with a simple, economical "dual-element averaging system." The transmitter electronics will average the input from two independent flow elements into a single output. Each flow element can be independently configured for insertion length and process connection to allow installation flexibility. One flow element can be integral with the flow transmitter, or both can be configured as remote to accommodate easy access to terminal blocks and the optional digital display/optical four button interface. The flow transmitter also provides independent information for each flow element, saving time when performing service checks.

To help determine if your application will benefit from using a dual-element averaging system, contact your local representative or visit FCI online to utilize AVAL, FCI's proprietary evaluation software.



With any two-element system, one element is always remote mounted while the other may be integrally mounted or remote mounted from the transmitter.

Add Pressure Measurement with "STP" Models

The "STP" models are the only thermal dispersion gas mass flow meters available featuring pressure measurement to create a triple function solution (flow + temperature + pressure) in a single tap point insertion instrument – an industry first and FCI exclusive feature.

A precision strain gauge pressure transducer is built into the STP probe assembly and integrated into the transmitter inputs and outputs. The transducer, connections and wiring assembly are enclosed within a compact, protective aluminum housing and incorporated into the flow element assembly. Four pressure ranges are available: 50, 160, 500 and 1000 psig [3,4; 11; 34 and 70 bar(g)] to maximize resolution and accuracy for your application. Pressure transducers are available in both Ex and non-Ex rated types.

In addition to the labor savings over installing and running power to multiple sensors, bus communication installation reduces bus wiring, nodes and interfacing because all three measurements are provided over a single bus connection. Analog outputs and alarm values are also user assignable to pressure measurement as required by your application. In STP models with the optional graphical/digital display, the pressure measurement value is added and continuously displayed.

Model STP100: Single-point insertion flow element with flow,

temperature and pressure

Model STP102: Dual-element insertion flow element; both

elements with flow, temperature and pressure

Model STP110: Single-point insertion flow element with flow,

temperature and pressure and VeriCal

Model STP112: Dual-element insertion flow element; both

elements with flow, temperature and pressure,

both elements with VeriCal



On-Board Data Logger

ST100 Series electronics include a user selectable and programmable data logging feature. Readings are stored to a removable, internal, board-mounted, micro-SD card (micro secure digital memory card). The supplied micro-SD card has a 2GB capacity capable of storing approximately 21 million readings. Recording time base is user selectable with maximum rate of 1 reading per second. The logging feature is selectable via the front panel menu or via the serial port and configuration software tools. Readings are stored in ASCII, comma separated format for easy uploading to spreadsheets such as MS-Excel.

Full Instrument Agency Approvals

ST100 Series meters are agency approved for hazardous environment installations. FCl products undergo rigorous agency testing and obtain their approvals on the entire instrument, not just the enclosure. This highest level of agency certification is your evidence of FCl's integrity. This ensures that every FCl instrument meets the intended safety requirements of your installation.

FM, FMc³: Class I, Division 1, Hazardous Locations;

Groups B,C,D,E,F,G

ATEX and IECEx³: Zone 1, II 2 GD Ex d IIC T4

CPA, NEPSI, Inmetro, GOST³

CE approved, CRN³

FCI continually obtains additional agency approvals; contact FCI for

availability of other agency approvals.

3 ST100 Series is submitted to respective agency; final approvals are pending as of this publication date; contact local representative or visit FCl's website for updated status











VeriCal[™] In-Situ Calibration Verification

Models ST110, ST112, STP110 and STP112

- Validate performance on-site in minutes
- Save costs, no need to remove flow meter from process
- Comply with ISO and local regulations for periodic calibration verification
- Provides in-situ flow element cleaning

Models ST110, ST112, STP110 and STP112 include FCl's exclusive and patented VeriCal system. VeriCal provides you with the ability to perform periodic field validation and verification of the flow meter's measuring performance and calibration without extracting the flow meter from the pipe or process.

In gas flow processes with procedures or regulations requiring periodic calibration verification, an FCI flow meter configured with VeriCal provides the most convenient and lowest cost solution. Performing a verification with VeriCal also provides a secondary benefit of cleaning the flow element which helps ensure performance and reduce the need for routine maintenance.

The VeriCal option is comprised of three components:

VeriCal ready flow element — This specially-constructed flow element includes a flow port at the sensors, internal tubing, sonic nozzle and precision orifice, a ball valve to select "normal" or "VeriCal" operation and a welded and sealed inlet check valve to prevent hazardous process gases from escaping. After the flow meter system has been precision calibrated in FCI's NIST traceable flow laboratory, the lab also performs an additional nitrogen calibration and obtains five (5) baseline measurement points across the flow range to which all field checks using the VeriCal system are compared. With each ST110, ST112, STP110 or STP112, FCI provides a second calibration curve and printed document showing the five baseline VeriCal flow readings for use by your field technicians. This VeriCal calibration curve is stored within one of the ST100 Series' five calibration groups. The VeriCal calibration is quickly and easily accessed and recalled from the first menu screen on the display.

- VeriCal kit with fixtures and fittings to meter and control a precise flow of nitrogen ⁴ across the ST flow element. The VeriCal kit provides a specially designed 100 psig [6,9 bar(g)] pressure regulator and LCD digital pressure gauge packaged in a NEMA 4 (IP66) rated enclosure, and a 25 foot [7,6 m] air hose with quick disconnect fittings to connect the kit to the VeriCal ready flow element. The kit is fully portable or can be permanently mounted. The VeriCal kit, part number 020849-03, is ordered separately as a second line item. A single VeriCal kit can be used with and support any number of VeriCal-ready flow elements.
- **Nitrogen source** (user supplied) with a hose, regulated 125 psig to 150 psig [8,6 bar(g) to 10,3 bar(g)], either from an installed plant line or a portable supply tank. Typical test requires approximately 40 ft³ [1,1 m³] of nitrogen.

How It Works

With the VeriCal kit attached to the ST flow meter and the nitrogen source, a positive-pressure nitrogen injection is introduced ⁵. With the ST flow element fully retracted from the actual flow stream and the ST set in the VeriCal Calibration group mode, the user adjusts the pressure at the VeriCal kit to inject small, controlled doses of nitrogen at specific pressures (prescribed on the FCI VeriCal calibration document). At each pressure point, flow readings are taken from the ST flow meter and compared to the respective baseline readings in the documentation provided by FCI. This procedure is performed at initial installation, then as often as desired.

Model ST110: Single-point insertion flow meter configured

with VeriCal

Model ST112: Dual-element flow meter; both elements

configured with VeriCal

Model STP110: Single-point flow meter with pressure


measurement configured with VeriCal

Model STP112: Dual-element flow meter with pressure measurement

option; both elements configured with VeriCal

P/N 020849-03: VeriCal kit

⁴ Other gases may be used; contact FCI for specific information



Up to Five Unique Calibrations

While a single calibration is sufficient for many operations, the ST100 Series can provide up to five (5) unique calibration groups. Depending on your application need, this feature can provide significant cost and time savings. Some examples include:

Broaden measuring range – Extend the turndown ratio up to 1000:1 or have different ranges for the same gas to maximize accuracy and resolution under changing conditions. This is particularly beneficial with flares, which can require both a low flow range for normal operation and leak detection, and also a very high flow range for upset conditions. Multiple calibration group settings saves on the cost of using multiple flow meters.

Different mixtures of same gases – Embed calibrations to optimize flow measurement accuracy in dynamic or seasonally affected processes (e.g. Digester Gas Group 1 is 65% $\mathrm{CH_4}$, 35% $\mathrm{CO_2}$; Group 2 is 62% $\mathrm{CH_4}$, 38% $\mathrm{CO_2}$).

Different gases – Portable or temporary installations for multiple applications, or to reduce spare parts inventory in plants with multiple installations and applications. Multiple gases, such as dual fuel sources (e.g. natural gas and propane).

SpectraCal[™] Ten User Selectable Gas Calibrations

SpectraCal is an optional gas equivalency calibration choice that allows user selection and switching between ten common process gases. This feature provides an economical alternative to actual gas calibrations while providing the greatest degree of user convenience and flexibility to select or change the gas type on site, at any time. Gases are:

- Methane (CH₄)
- Carbon Dioxide (CO₂)
- Nitrogen (N₂)
- Chlorine (CI)Propane (C₃H₈)
- Natural Gas (90% / 10%)
- Natural Gas (95% / 5%)
- Digester/Biogas (65% CH₄/35% CO₂)
- Digester/Biogas (60% CH₄/40% CO₂)
- Digester/Biogas (70% CH₄/30% CO₂)

Any of the ten gases can be selected and then assigned to one of the available calibration groups by using the front-panel optical touch buttons (available with digital readout option), the bus comms or the digital configuration ports. This functionality is particularly useful in applications when the end gas composition may change (e.g. seasonally affected changes to biogas), where the same instrument may be used in multiple applications or when there is some degree of uncertainty in the application or gas composition.

The gas equivalency calibration uses a proprietary, patent pending algorithm developed by FCI after years of experience and scientific modeling. It delivers a rigorously tested and highly repeatable gas equivalency calibration for each of the ten gases.

While most gas applications obtain the highest possible accuracy with FCl's actual gas calibration, SpectraCal provides a cost saving alternative for applications which may change, or in applications where repeatability is more important than absolute accuracy.

FCI's World Class Calibration Ensures Installed Accuracy

ST100 Series models are tested and calibrated to rigorous standards so that you get the instrument that does the job specified. To design and produce the highest quality flow instrumentation, FCI operates a world-class NIST traceable flow calibration laboratory with more than 17 flow stands certified to meet such stringent standards as MIL-STD 45662A and ANSI/NCSL Z-540.

To achieve the highest possible accuracy in ST100 Series, FCI utilizes these precision flow stands to flow actual gases and reference fluids matched to the temperature and process conditions of your application. Further utilizing the extensive flow laboratory capabilities, FCI has developed an all new, patent pending and scientifically engineered SpectraCal gas equivalency algorithm as an economical alternative to actual gas calibration.

Other suppliers are often limited only to air calibrations and rely on non-field tested or un-validated theoretical equivalencies for other gases and gas mixtures. This procedure can be inadequate and create measurement and output errors well outside published specifications. FCl calibration capabilities are un-matched in the industry, providing you with total confidence that your installation meets its published specifications and your application needs.


More than 18 precision flow stands to match NIST traceable fluids, process conditions, flow rates and line sizes specified in your application.







ST100 Series Features



ST100 Series Mass Flow Meter Specifications

Instrument

■ Measuring Capability

ST1XX Models: Flow rate, total flow and temperature

STP1XX Models: Flow rate, total flow, temperature and pressure

Basic Style

ST100: Insertion, single-point

ST100L: In-line (spool piece), single-point ST102: Insertion, dual-element system

Insertion, single-point with VeriCal[™] capability ST110:

ST112: Insertion, dual-element system

with VeriCal capability

STP100: Insertion, single-point with pressure measurement STP102: Insertion, dual-element system with pressure measurement

STP110: Insertion, single-point with pressure measurement

and VeriCal capability

STP112: Insertion, dual-element system with pressure measurement

and VeriCal capability

Flow Measurement Range

Insertion Style: 0.25 SFPS to 1000 SFPS [0,07 NMPS to 305 NMPS]

ST100L In-line: 0.0062 SCFM to 1850 SCFM

[0.01 Nm³/h to 3,140 Nm³/h]

– Air at standard conditions; 70 °F and 14.7 psia [0 °C and 1,01325 bar(a)]

Temperature Measurement Range

Up to 850 °F [454 °C] commensurate with element; see Operating

Temperature in Flow Element specification Pressure Measurement Range (STP Models)

Available Ranges:

0 psig to 50 psig [0 bar(g) to 3,4 bar(g)]

0 psig to 160 psig [0 bar(g) to 11 bar(g)]

0 psig to 500 psig [0 bar(g) to 34 bar(g)

0 psig to 1000 psig 0 bar(g) to 70 bar(g)]

Media: All gases that are compatible with the flow element material

Accuracy

Flow:

 $\pm 0.75\%$ reading, $\pm 0.5\%$ full scale Gas Specific Calibration: SpectraCal Gas Equivalency: Typically ±4% reading, ±0.5% full scale; gas conditions specific to application will determine accuracy; utilize FCI's online tool, AVAL, to evaluate your application and provide expected accuracy

Temperature: $\pm 2 \,^{\circ}\text{F} [\pm 1,1 \,^{\circ}\text{C}]$ (display only, flow rate must be

greater than 5 AFPS [1,5 m/sec]) Pressure (STP Models): ±1.0% of span

Temperature Coefficient

With optional temperature compensation; valid from 10% to 100% of full scale calibration

Flow: Maximum ±0.015% of reading / °F up to 850 °F

 $[\pm 0.03\%$ of reading / °C up to 454 °C]

Repeatability

Flow: ± 0.5% reading

Temperature: $\pm 1^{\circ}F[\pm 1^{\circ}C]$ (flow rate must be greater than 5 AFPS

[1,5 NMPS])

Pressure (STP Models): $\leq 0.1\%$ of span

Turndown Ratio

Normally factory set and field adjustable from 2:1 to 100:1 within calibrated flow range; up to 1000:1 possible with factory evaluation of application

Temperature Compensation

Standard: ±30 °F [±16 °C] **Optional:** $\pm 100 \,^{\circ}\text{F} \, [\pm 55 \,^{\circ}\text{C}]$ **Agency Approvals** pending

> FM. FMc: Class I, Division 1, Hazardous Locations;

> > Groups B,C,D,E,F,G

Zone 1, II 2 GD Ex d IIC T4 ATEX and IECEx:

CPA, NEPSI

■ Calibration: Performed on NIST traceable flow stands and equipment

Flow Element

Material of Construction

All-welded 316L stainless steel; Hastelloy-C optional

Operating Pressure

ST100, ST102, ST110, ST112 Insertion Style

Metal ferrule: 1000 psig [69 bar (g)]

Teflon ferrule: 150 psig [10 bar (g)] (200 °F [93 °C] maximum)

Fixed Connection NPT: 1000 psig [69 bar(g)] Fixed Connection Flanged: per flange rating

STP Models *See pressure sensor specifications*

Same as ST type above or per pressure sensor specification, whichever is lower

Model ST100L In-line style 250 psig [17 bar(g)]

Operating Temperature (Process)

ST100. ST102 Insertion Style

All Flow Elements (- FPC. - FP and - S):

-40 °F to 350 °F [-40 °C to 177 °C]

-40 °F to 500 °F [-40 °C to 260 °C]

-40 °F to 850 °F [-40 °C to 454 °C]

ST110, ST112 Insertion Style

- FP Style Flow Element:

-40 °F to 350 °F [-40 °C to 177 °C]

-40 °F to 500 °F [-40 °C to 260 °C]

STP Series Insertion Style

Flow Elements (-FP and -S):

-40 °F to 257 °F [-40 °C to 125 °C]

ST100L In-line Style

- FP and - S Style Flow Element:

Standard: 32 °F to 176 °F [0 °C to 80 °C] Ex Rated: -22 °F to 212 °F [-30 °C to 100 °C]

Limited by pressure transducer; contact FCI for special order,

higher temperature service

Process Connection

Compression Fittings *Models ST100 and ST102 only*

3/4" or 1" male NPT, stainless steel with adjustable Teflon ferrule or metal ferrule; or flanged tapped and threaded for 3/4" fitting, ANSI or DIN flanges

Compression fittings not available with 850 °F [454 °C] temperature versions of ST100 or ST102

Retractable Packing Glands

Low pressure 50 psig [3,5 bar (g)] or medium pressure 500 psig [34 bar(g)] with graphite or Teflon packing material: 1 1/4" male NPT or ANSI or DIN flange

Teflon packing required when process media is ozone, chlorine or bromine; remote mount required when medium pressure packing gland is required

Fixed Fittings/All Welded

1" male NPT or ANSI or DIN flange

Insertion Length

Field adjustable lengths:

1" to 6" [25 mm to 152 mm]

1" to 12" [25 mm to 305 mm]

1" to 21" [25 mm to 533 mm] 1" to 36" [25 mm to 914 mm]

1" to 60" [25 mm to 1524 mm]

Fixed lengths from 2.6" to 60" [66 mm to 1524 mm]

ST100 Series specifications continued on next page

ST100 Specifications Cont'd

ST100L In-line Flow Tube

Flow element is threaded and keyed in an in-line flow tube, calibrated and supplied as a spool-piece; options include low flow injection tubes and built-in Vortab flow conditioners for optimum low flow rangeability and performance

Size: 1" diameter tubing; 1", 1 1/2" or 2" schedule 40 pipe

Length: 9 nominal diameters

Process Connections: Female NPT, male NPT, ANSI or DIN

flanges, or butt weld prepared **Option:** Flanges sized for flow tube

Remote Transmitter Configurations: Transmitter may be mounted remotely from flow element using interconnecting cable (up to 1000' [300 m]); remote configuration required with medium pressure packing gland process connection

STP Models: Specifications on Pressure Sensor

Standard Sensor						
Pressure range						
Over pressure safety						
Burst pressure						
Wetted Materials:						
Connection						
Pressure Sensor						

PSI	Bar	PSI	Bar	PSI	Bar	PSI	Bar
50	3,4	160	11	500	34	1000	70
100	7	290	20	1000	70	1740	120
250	17,24	500	34	2500	172	7975	550
316L		316L		316L		316L	
PH 13-8 SS		31	6L	31	6L	31	6L
	50 100 250	50 3,4 100 7 250 17,24	50 3,4 160 100 7 290 250 17,24 500 316L 31	50 3,4 160 11 100 7 290 20 250 17,24 500 34 316L 316L	50 3,4 160 11 500 100 7 290 20 1000 250 17,24 500 34 2500 316L 316L 31	50 3,4 160 11 500 34 100 7 290 20 1000 70 250 17,24 500 34 2500 172 316L 316L 316L 316L	50 3,4 160 11 500 34 1000 100 7 290 20 1000 70 1740 250 17,24 500 34 2500 172 7975 316L 316L 316L 316L 316L 316L

Ex Rated Sensor
Pressure range
Over pressure safety
Burst pressure
Wetted Materials:
Connection
Pressure Sensor

PSI	Bar	PSI	Bar	PSI	Bar	PSI	Bar
50	3,4	160	11	500	34	1000	70
240	16,55	1160	80	1160	80	1740	120
290	20	1390	95,84	5800	400	7970	549,5
Stainless steel Stainless steel							ss steel Elgiloy

Flow Transmitter/Electronics

Operating Temperature:

All except dual element models: $0 \,^{\circ}$ F to $150 \,^{\circ}$ F [- $18 \,^{\circ}$ to $65 \,^{\circ}$ C] Dual element models: *ST102, ST112, STP102, STP112* $0 \,^{\circ}$ F to $130 \,^{\circ}$ F [- $18 \,^{\circ}$ to $54 \,^{\circ}$ C]

Input Power

AC: 85 Vac to 265 Vac, 50 Hz to 60 Hz

DC: $24 \text{ Vdc} \pm 20\%$

Outputs

Analog

Standard: Three (3) 4-20 mA*, 0-1kHz, or 0-10 kHz pulse/frequency 4-20 mA outputs are user assignable to flow rate, temperature and/or if so equipped, pressure; outputs are user programmable to full flow range or subsets of full flow range; pulse/frequency output is user selectable as pulse for external counter/flow totalizer, or as 0-1 kHz or 0-10 kHz frequency representing flow rate

* Outputs are isolated and have fault indication per NAMUR NE43 guidelines, user selectable for high (>21.0 mA) or low (<3.6 mA)

Optional: Standard output plus two (2) 2A SPDT relays Relays independently user assignable to flow, temperature or pressure; user programmable for hi/lo trip, hysteresis from 00.0 to 99.9 counts and time delay from 00.0 to 99.9 seconds

Digital

Standard: USB, Ethernet

Optional: HART (comes standard with analog outputs, V7 compliant)

FOUNDATION fieldbus H1, PROFIBUS PA or Modbus RS-485

Auxiliary Inputs

Two 4-20 mA input channels; used for FCI administered special configurations to allow ST100 Series to accept inputs from external devices such as gas analyzers, gas composition or pressure sensors

Enclosures

Main Transmitter/Electronics:

NEMA 4X, IP67; polyester powder coated aluminum; 4 conduit ports threaded as 1/2 " NPT or M20x1.5; 7.74" x 5.40" x 5.00" [196.6 mm x 137.2 mm x 127 mm]; stainless steel enclosure pending

Local Enclosure (Remote Configuration):

Model ST100L, Models ST100 and ST102 without packing gland option:

NEMA 4X, IP67; polyester powder coated aluminum; 2 conduit ports threaded as 1/2 " NPT or M20x1.5; 3.75 " x 4.00 " x 3.24 " [95 mm x 102 mm x 82 mm]

Models ST100 and ST102 with packing gland option; ST110, ST112 and all STP Models:

NEMA 4X, IP67; polyester powder coated aluminum; 1 conduit port threaded as 1" NPT or M20x1.5; 5.40" x 4.82" [137.2 mm x 122 mm]

Data Logger

User programmable for readings per time increment to a maximum of 1 reading/second; removable, circuit board-mountable 2GB micro-SD (secure digital) memory card supplied; stores approximately 21M readings in ASCII comma-separated format

Readout/Display and Optical Touch Buttons (Optional):

- Large 2" x 2" [50 mm x 50 mm] LCD; digital plus bar graph and engineering units
- Digital displays of flow rate, total flow, temperature and pressure (with STP models); user selectable for engineering units
- Analog bar graph of flow rate
- Relay/alarm status indication
- User programmable 17 alphanumeric character field associated with each calibration group
- Set-Up & Service mode displays text and service codes
- Backlighted backlight activated by proximity motion detection, or user may set for always on
- Four (4) optical touch buttons for user programming of instrument set-up and service interrogation
- Optical touch button activation through front window no need to open enclosure to access or activate
- Display is electronically rotatable in 90° increments to optimize viewing angle

Note: If readout/display not ordered, all user set-up and service interrogation must be done via computer link to bus comm and/or USB port.

Other Options

Vortab Flow Conditioners

Available for all line size applications; standard choice with Model ST100L (in-line)

Sun Shield *FCI PN 022378-01*

Shades main transmitter, electronics and display from direct sunlight; 316L SS

Ball Valves / Cable Glands

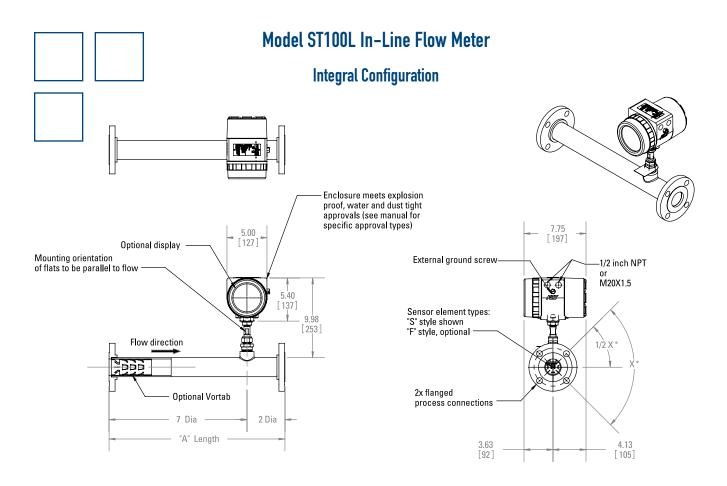
Element Coatings and Materials

For service in highly corrosive gases or with erosive particulates, FCI can provide special coatings and wetted materials to protect the element and provide longer service life; examples include Kynar, Tantalum, and chromium carbide

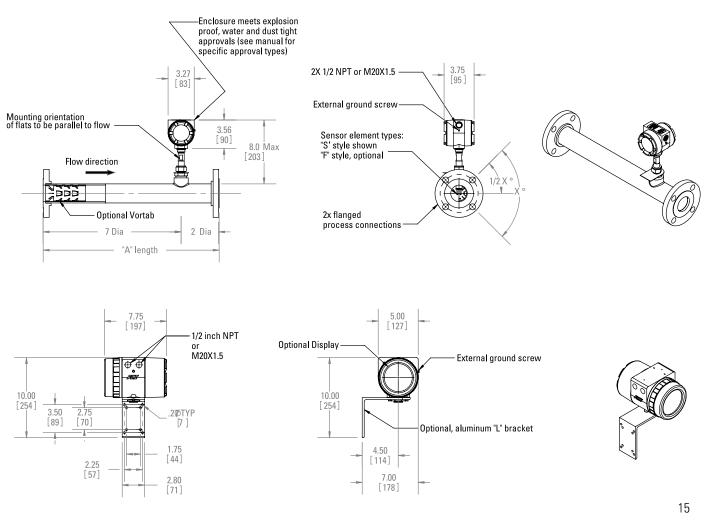
Certification and Testing Documentation

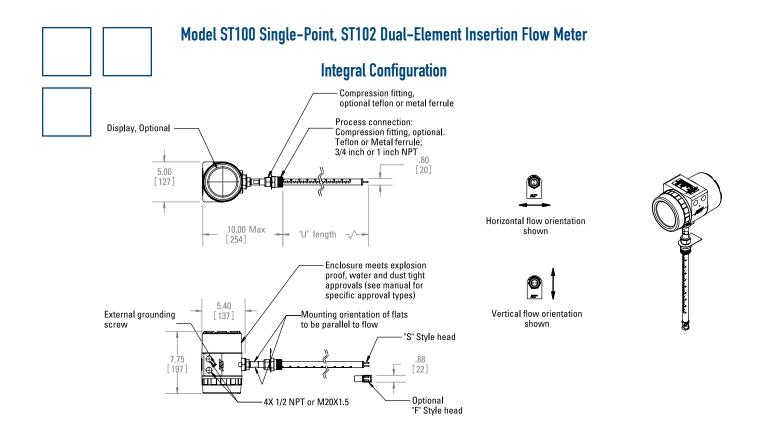
Specifications at reference operating conditions of 70 °F, 14.7 psia [21.1 °C, 1.013bar (a)] and straight pipe run 20d upstream, 10d downstream

FCI is a continuous improvement company; specifications subject to change without notice

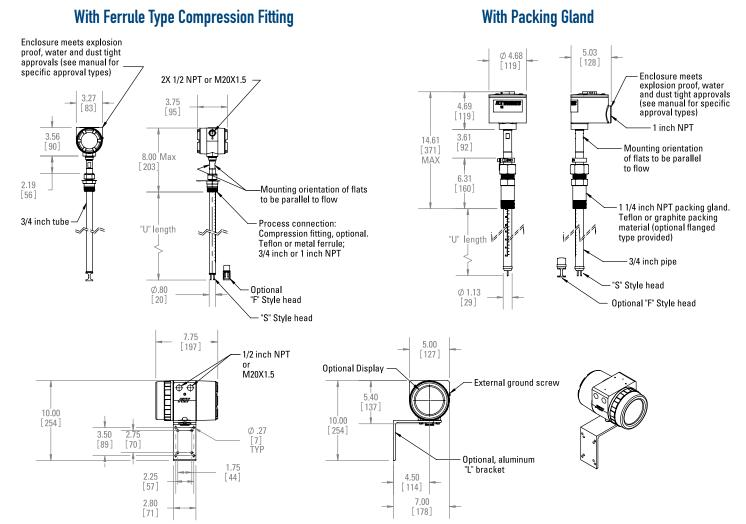


Remote Transmitter



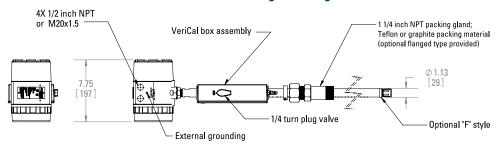


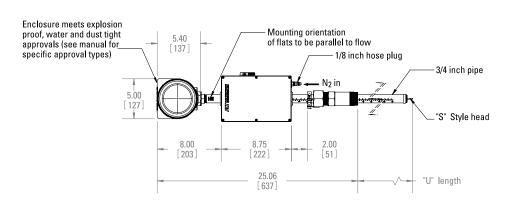
Remote Transmitter

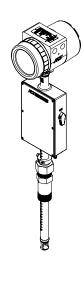


Model ST110 Single-Point, ST112 Dual-Element Insertion Flow Meter

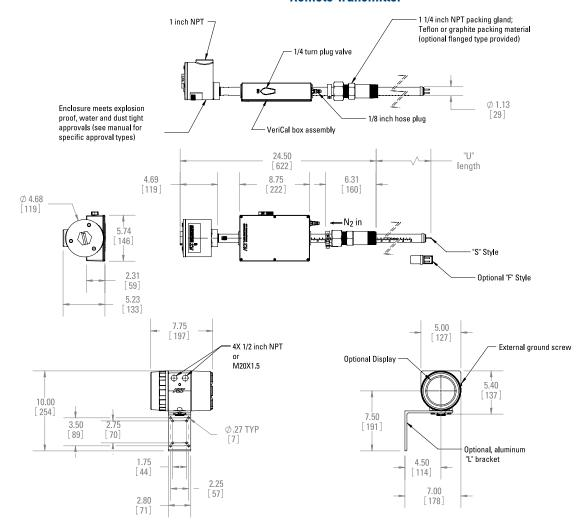
Integral Configuration

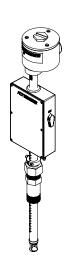


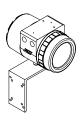




Remote Transmitter





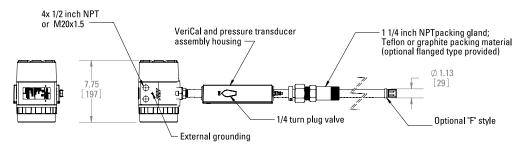


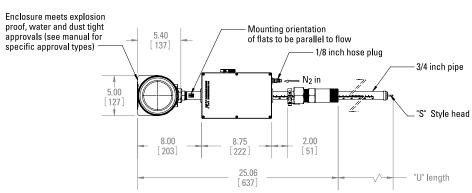
Model STP100 Single-Point, STP102 Dual-Element Insertion Flow Meter **Integral Configuration** 4x 1/2 inch NPT or M20x1.5 1 1/4 inch NPT packing gland; Teflon or graphite packing material (optional flanged type provided) Pressure transducer assembly housing 7.75 [197] أتحصصا шфш F" Style head option External grounding Enclosure meets explosion proof, water and dust tight Mounting orientation approvals (see manual for specific approval types) — 5.40 [137] of flats to be parallel to flow 3/4 inch pipe [127] "S" Style head 8.75 [222] 2.00 [51] 8.00 [203] 25.06 [637] **Remote Transmitter** -1 1/4 inch NPT packing gland; Teflon or graphite packing material (optional flanged type provided) 1 inch NPT Enclosure meets explosion Ø 1.13 proof, water and dust tight approvals (see manual for [29] Pressure transducer specific approval types) assembly housing "U" [620] length 4.69 [119] 8.75 [222] 6.31 [160] Ø 4.68 [119] 5.74 146] "S" Style 2.31 Optional "F" Style [59] 5.23 [133] 7.00 [178] 7.75 [197] 1/2 inch NPT External ground screw or M20X1.5 Optional Display 5.40 [137] 10.00 [254] 10.00 [254] 2.75 [70] 3.50 Ø.27 TYP [7] [89] Optional, aluminum "L" bracket 1.75 [44] 4.50 [114] 2.25 [57] 7.00

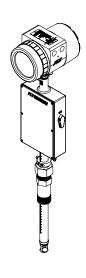
[178]

Model STP110 Single-Point, STP112 Dual-Element Insertion Flow Meter

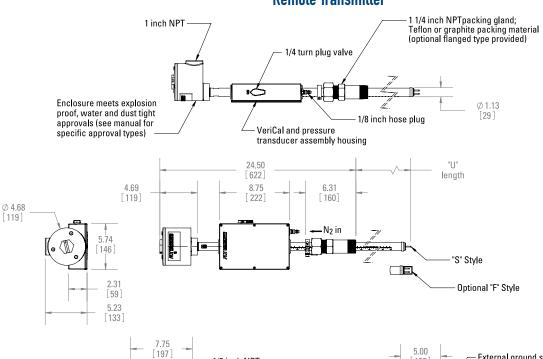
Integral Configuration







Remote Transmitter



1/2 inch NPT

or M20X1.5

Ø.27 TYP [7]

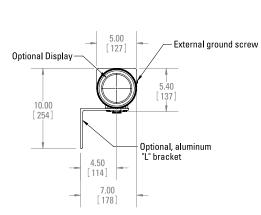
[57]

10.00

3.50 [89] 2.75 [70]

[44]

2.80









FLUID COMPONENTS INTERNATIONAL LLC

Locally Represented By:

Visit FCI online at www.FluidComponents.com | FCI is ISO 9001:2000 and AS9100 Certified

FCI World Headquarters

1755 La Costa Meadows Drive | San Marcos, California 92078 USA **Phone:** 760-744-6950 **Toll Free (US):** 800-854-1993 **Fax:** 760-736-6250

FCI Europe

Persephonestraat 3-01 | 5047 TT Tilburg, The Netherlands | **Phone:** 31-13-5159989 **Fax:** 31-13-5799036

FCI Measurement and Control Technology (Beijing) Co., LTD | www.fluidcomponents.cn

Room 107, Xianfeng Building II, No.7 Kaituo Road, Shangdi IT Industry Base, Haidian District | Beijing 100085, P. R. China

Phone: 86-10-82782381 Fax: 86-10-58851152

DDC. No. 02MK011474B